Towards Reproducible Jupyter Notebooks

Ludovic Courtès

Café Guix

25 mars 2025

Ínría_

Jupyter = reproducible science

Jupyter = reproducible science?

```
In [1]: %matplotlib inline
        from matplotlib import pyplot as plt
        from matplotlib import style
        import random
        x = random.sample(range(1, 5000), 1000)
        num bins = 100
        n, bins, patches = plt.hist(x, num bins, facecolor='green', alpha=0.5)
        plt.title('Histogram Example')
        plt.xlabel('Values')
        plt.xlabel('Counts')
        plt.show()
```



Daniel S. Katz

@danielskatz

Follow

When I see a jupyter notebook that starts with pip install I get a little scared

6:37 AM - 15 Jul 2019



Turn a Git repo into a collection of interactive notebooks

Have a repository full of Jupyter notebooks? With Binder, open those notebooks in an executable environment, making your code immediately reproducible by anyone, anywhere.

- environment.yml Install a Python environment • Pipfile and/or Pipfile.lock - Install a Python environment
- requirements.txt Install a Python environment
- setup.pv Install Python packages
- Project.toml Install a Julia environment • **REOUIRE** - Install a Julia environment (legacy)
- install.R Install an R/RStudio environment
- apt.txt Install packages with apt-get
- **DESCRIPTION** Install an R package manifest.xml - Install Stencila
- postBuild Run code after installing the environment
- start Run code before the user sessions starts
- runtime.txt Specifying runtimes
- default.nix the nix package manager • Dockerfile - Advanced environments

Deploying JupyterHub with Kubernetes on OpenStack





https://blog.jupyter.org/how-to-deploy-jupyterhub-with-kubernetes-on-openstack-f8f6120d4b1

What To Expect

This guide will help you deploy and customize your own JupyterHub on a cloud. While doing this, you will gain valuable experience with:

- A cloud provider such as Google Cloud, Microsoft Azure, Amazon EC2, IBM Cloud...
- Kubernetes to manage resources on the cloud
- Helm v3 to configure and control the packaged JupyterHub installation
- JupyterHub to give users access to a Jupyter computing environment
- A terminal interface on some operating system

It's also possible you end up getting some experience with:

- **Docker** to build customized image for the users
- Domain registration to make the hub available at https://your-domainname.com

https://zero-to-jupyterhub.readthedocs.io

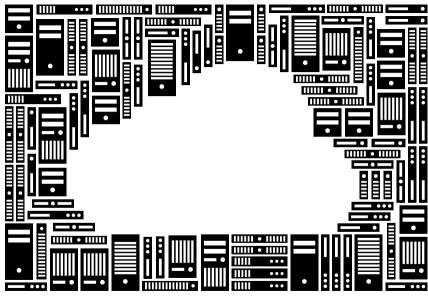
Notebook as a service, reproducibile research,

& autonomy

Hinsen: The four possibilities of reproducible scientific computations

- 1. inspect data & source code
- 2. run code on computer of choice
- 3. explore behavior of the code
- 4. verify that published results correspond to code

https://blog.khinsen.net/posts/2020/11/20/the-four-possibilities-of-reproducible-scientific-computations/



There is NO CLOUD, just other people's computers

What if notebooks were

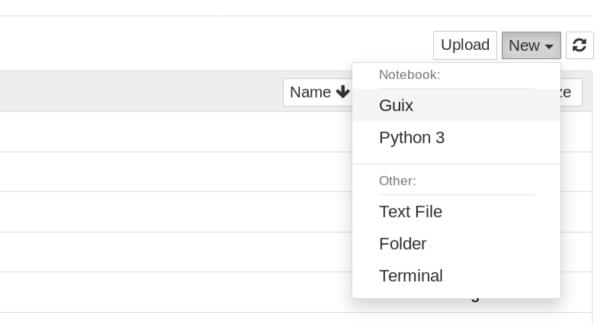
self-contained,

"deployment-aware"?

\$ guix shell \ python python-numpy python-scipy \

-- python3





```
In [4]: ;;quix environment matplotlib-env <- python-ipykernel python-ipywidgets python-matplotlib
Out[4]:
        Preparing environment matplotlib-env with these packages:
          • python-ipykernel 5.1.1
          • pvthon-ipvwidgets 5.2.2
          • python-matplotlib 3.1.1
Out[3]: Running Python 3 kernel.
In [1]: %matplotlib inline
        from matplotlib import pyplot as plt
        from matplotlib import style
        import random
        x = random.sample(range(1, 5000), 1000)
        num bins = 100
        n, bins, patches = plt.hist(x, num bins, facecolor='green', alpha=0.5)
        plt.title('Histogram Example')
        plt.xlabel('Values')
        plt.xlabel('Counts')
        plt.show()
```

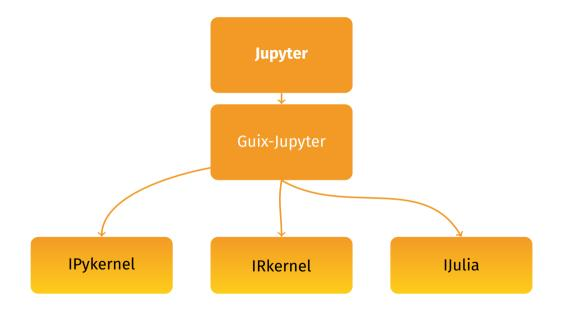
In [2]:	;;guix search jupyt	er kernel	
Out[2]:			
	<u>python-jupyter-kernel-test</u>	0.3	Test Jupyter kernels
	xeus	0.23.2	C++ implementation of the Jupyter Kernel protocol
	python2-jupyter-client	5.2.4	Jupyter protocol implementation and client libraries
	python-jupyter-kernel-mgmt	0.4.0	Discover, launch, and communicate with Jupyter kernels
	<u>python-jupyter-client</u>	5.2.4	Jupyter protocol implementation and client libraries
	<u>guix-jupyter</u>	0.1.0	Guix kernel for Jupyter
	<u>jupyter-guile-kernel</u>	0.0.0-2.f25fb90	Guile kernel for the Jupyter Notebook
	<u>r-irkernel</u>	1.1.1	Native R kernel for Jupyter
	<u>python-jupyter-protocol</u>	0.1.1	Jupyter protocol implementation

First, jump back to Guix as it existed in January 2019:

```
In [1]: ;; guix pin 0791437f972caa7e48de91ad5cb150a614f617c2
```

Out [1]: Switched to these Guix channels:

quix 0791437f972caa7e48de91ad5cb150a614f617c2



I've stored all the files at text files in a directory called articles and I wanted to grab all their names.

In [41]: file list=glob.glob('articles/*.txt')

The basic idea is to read each file, split it into sentences, and then process each sentence. The processing begins by splitting the sentence into words and removing punctuation. Then for each word that doesn't begin the sentence, I figure out if it is capitalized or not as part of the hunt for proper nouns. Then, I estimate whether the

```
In [6]: import os
        os.getcwd()
Out[6]: '/home/jupyter'
In [7]: os.getuid()
Out[7]: 1000
In [8]: os.getpid()
Out[8]: 1
In [9]: os.listdir('.')
Out[9]: ['.ipython']
```



Imposing a Memory Management Discipline on Software Deployment

Eelco Dolstra, Eelco Visser and Merijn de Jonge Utrecht University, P.O. Box 80089, 3508 TB Utrecht, The Netherlands {eelco, visser, mdejonge}@cs.uu.nl

Abstract

The deployment of software components frequently fails because dependencies on other components are not declared explicitly or are declared imprecisely. This results in an incomplete reproduction of the environment necessary for proper operation, or in interference between incompatible variants. In this paper we show that these deployment hazards are similar to pointer hazards in memory models of programming languages and can be countered by imposing a memory management discipline on software deployment.

cies between the components being deployed. Dependencies on other components are not declared explicitly, causing an incomplete reproduction of the environment necessary for proper operation of the components. Furthermore, dependency information that is declared, is often not precise enough, allowing incompatible variants of a component to be used, or causing interference between such variants.

In this paper, we present a simple and effective solution to such deployment problems. In Section 2 we analyse the problems that occur in software deployment. We then show

Wrap-up.

Open issues

- ▶ how can we improve the **user interface**?
- should deployment be built into Jupyter?
- what about interoperability?
- **..**.

Guix-Jupyter =

- **self-contained** notebooks
- automatic & reproducible deployment
- code runs in isolated environment



https://hpc.guix.info

ludovic.courtes@inria.fr | @civodul@toot.aquilenet.fr

Copyright © 2010, 2012-2021, 2024 Ludovic Courtès ludo@gnu.org.

GNU Guix logo, CC-BY-SA 4.0, https://gnu.org/s/guix/graphics.

Feynman's notebook picture from https://fermatslibrary.com

"There is NO CLOUD" image by Markus Meier (FSFE), CC-BY-SA 4.0. https://commons.wikimedia.org/wiki/File:ESFF There is no cloud postcard en syg

Copyright of other images included in this document is held by their respective owners.

This work is licensed under the Creative Commons Attribution-Share Alike 3.0 License. To view a copy of this license, visit

https://creativecommons.org/licenses/by-sa/3.0/ or send a letter to Creative Commons, 171 Second Street, Suite 300, San Francisco, California, 94105, USA. At your option, you may instead copy, distribute and/or modify this document under the terms of the GNU Free Documentation

License, Version 1.3 or any later version published by the Free Software Foundation; with no Invariant Sections, no Front-Cover

Texts, and no Back-Cover Texts. A copy of the license is available at https://www.gnu.org/licenses/gfdl.html. The source of this document is available from https://git.sv.gnu.org/cgit/guix/maintenance.git.